


MONTHLY MEMBERSHIP PROGRESS REPORT

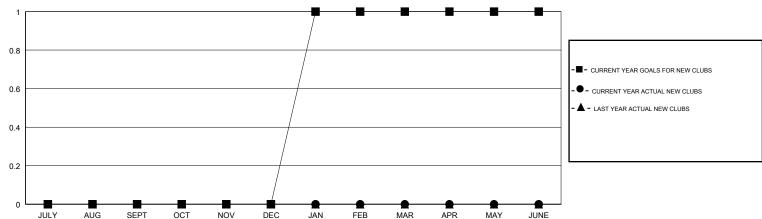
District 25 A

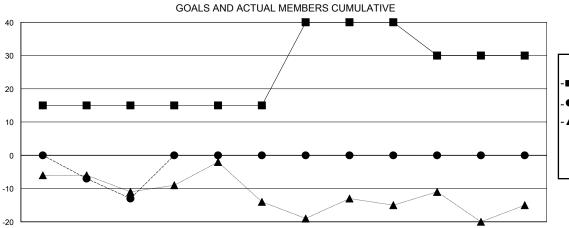
Results as of: 09/30/2018

STEVE ANTON **LOCATION INDIANA GMT CA** Clubs Members



GOALS AND ACTUAL NEW CLUBS CUMULATIVE





-■- MEMBER GROWTH NET GOAL
- ● - MEMBER GROWTH ACTUAL
- ▲ - LAST YEAR MEMBERSHIP ACTUAL
<u> </u>

DROPPED CLUBS: 0	
DROPPED MEMBERS	
DECEASED	4
CLUB CANCELLED	0
OTHER	27
TOTAL	31

AUG

SEPT

OCT

NOV

DEC

8 CLUBS OF 50 ADDED 1 OR MORE	GENDER DISTRIBUTION	
NEW MEMBERS	MALE	865
	FEMALE	424
	Women Percentage Fiscal Year C	

MAR

APR

MAY

JUNE

FEB

424 (32.89%) ALE en Percentage Fiscal Year Goal: 35%

CLICK HERE FOR CUMULATIVE MEMBERSHIP DATA

JAN

TOTAL FAMILY UNIT MEMBERS 307 158 FAMILY MEMBERS PAYING HALF DUES

865 (67.11%)

JULY